CHR1000-2 2V 1000AH

High Rate Battery

CANBAT

CHR1000-2



Physical Specification

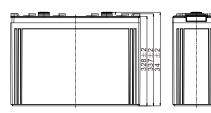
Part Number:	CHR1000-2
Length:	475±1mm (18.70 inches)
Width:	175±1mm (6.89 inches)
Container Height:	328±1mm (12.91 inches)
Total Height (with terminal):	343±1mm (13.50 inches)
Approx Weight:	62.0 Kg (136.69 lbs)

Specifications

	Nominal Voltage	2V							
	Nominal Rate (W ,1.67V/cell)	2900W							
	Nominal Capacity (C10,1.80V/cell)	1000Ah							
	Technology	High Rate Discharge							
	Terminal Type	M8							
Container Material	Flame Retardant (FR)	ABS (UL94:VO)							
Rated Capacity (25°C)	(10hr, 100.0A,1.80V/cell)	1000.0 Ah							
	(8hr, 120.0A,1.80V/cell)	960.0 Ah							
	(5hr, 175.0A,1.75V/cell)	875.0 Ah							
	(3hr, 260.0A, 1.75V/cell)	780.0 Ah ^{°°}							
	(1hr, 600.0A, 1.67V/cell) 600.0 Ah								
Max Currents (5s)	8000A								
Internal Resistance	Approx. 0.28mΩ								
Discharge Characteristics		Discharge: -20°C~55°C (-4°F~131°F)							
-	Operating Temp. Range	Charge: 0°C~40°C (32°F~104°F)							
		Storage: -15°C~50°C (5°F~122°F)							
	Nominal Operating Temp. Range	25 ± 3°C (77 ± 5°F)							
	Max.Charging Current(25°C)	250A							
		Float 2.25V							
	Charge voltage(25°C)	Temp. Coefficient -3m V/cell/ C							
		Equalization 2.35~2.40V							
		40°C (104°F) 106%							
	Effect of temperature on Capacity	25°C (77°F) 100%							
		0°C (32°F) 86%							
Design Floating Life at 20°C	20+ Years								
Self Discharge	Canbat High Rate batteries may be stored for up to 6 months at 25°C (77°F) and then a refresh ch is required. For higher temperatures the time interval will be shorter. Self-discharge is less than 2%								

Dimensions

M8 Terminal



To ensure safe and efficient operation always refer to the latest edition of our datasheets, as published on our website www.canbat.com. Canbat Technologies Inc. All rights reserved. All trademarks are the property of their respective owners. All data subject to change without notice. E&O.E

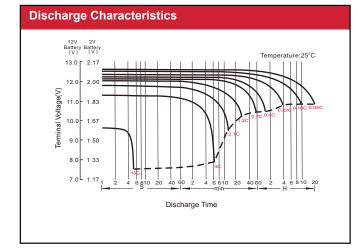
CHR1000-2 2V 1000AH

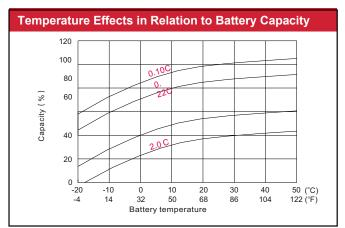
High Rate Battery

CANBAT

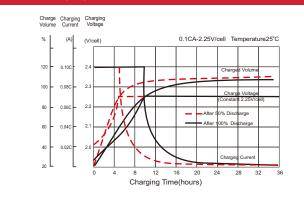
F.V/Time 5min 10min 15min 20min 30min 45min 1h 1.5h 2h 3h 4h 5h 8h 10h 1.85V/cell 2123.0 1196.6 1001.8 872.8 713.8 564.4 494.0 379.8 307.6 234.0 188.2 158.8 112.0 93.8 1.80V/cell 2474.6 1411.2 1165.0 1005.8 807.0 631.2 546.8 415.6 334.8 253.2 203.0 171.2 120.0 100.0 1.75V/cell 270.6 1513.0 123.2.4 1055.4 843.6 656.8 567.0 429.6 345.0 260.0 208.0 175.0 122.2 101.6 1.70V/cell 2924.8 1613.8 1302.4 110.6 880.8 681.6 587.8 444.0 356.0 267.6 213.2 179.0 124.4 103.2 1.67V/cell 3053.6 1672.8 1343.6 1142.0 903.0 697.0 600.0	Constant Current Discharge (Amperes) at 25 °C (77°F)														
1.80V/cell 2474.6 1411.2 1165.0 1005.8 807.0 631.2 546.8 415.6 334.8 253.2 203.0 171.2 120.0 100.0 1.75V/cell 2700.6 1513.0 1232.4 1055.4 843.6 656.8 567.0 429.6 345.0 260.0 208.0 175.0 122.2 101.6 1.70V/cell 2924.8 1613.8 1302.4 1110.6 880.8 681.6 587.8 444.0 356.0 267.6 213.2 179.0 124.4 103.2 1.67V/cell 3053.6 1672.8 1343.6 1142.0 903.0 697.0 600.0 452.0 362.0 271.6 216.2 181.2 125.6 104.0	F.V/Time	5min	10min	15min	20min	30min	45min	1h	1.5h	2h	3h	4h	5h	8h	10h
1.75V/cell 2700.6 1513.0 1232.4 1055.4 843.6 656.8 567.0 429.6 345.0 260.0 208.0 175.0 122.2 101.6 1.70V/cell 2924.8 1613.8 1302.4 1110.6 880.8 681.6 587.8 444.0 356.0 267.6 213.2 179.0 124.4 103.2 1.67V/cell 3053.6 1672.8 1343.6 1142.0 903.0 697.0 600.0 452.0 362.0 271.6 216.2 181.2 125.6 104.0	1.85V/cell	2123.0	1196.6	1001.8	872.8	713.8	564.4	494.0	379.8	307.6	234.0	188.2	158.8	112.0	93.8
1.70V/cell 2924.8 1613.8 1302.4 1110.6 880.8 681.6 587.8 444.0 356.0 267.6 213.2 179.0 124.4 103.2 1.67V/cell 3053.6 1672.8 1343.6 1142.0 903.0 697.0 600.0 452.0 362.0 271.6 216.2 181.2 125.6 104.0	1.80V/cell	2474.6	1411.2	1165.0	1005.8	807.0	631.2	546.8	415.6	334.8	253.2	203.0	171.2	120.0	100.0
1.67V/cell 3053.6 1672.8 1343.6 1142.0 903.0 697.0 600.0 452.0 362.0 271.6 216.2 181.2 125.6 104.0	1.75V/cell	2700.6	1513.0	1232.4	1055.4	843.6	656.8	567.0	429.6	345.0	260.0	208.0	175.0	122.2	101.6
	1.70V/cell	2924.8	1613.8	1302.4	1110.6	880.8	681.6	587.8	444.0	356.0	267.6	213.2	179.0	124.4	103.2
1.60V/cell 3366.0 1810.0 1440.0 1216.0 954.0 733.0 629.2 472.2 377.0 281.6 223.4 186.8 128.6 106.2	1.67V/cell	3053.6	1672.8	1343.6	1142.0	903.0	697.0	600.0	452.0	362.0	271.6	216.2	181.2	125.6	104.0
	1.60V/cell	3366.0	1810.0	1440.0	1216.0	954.0	733.0	629.2	472.2	377.0	281.6	223.4	186.8	128.6	106.2

Constant Power Discharge (Watts/cell) at 25 °C (77°F)														
F.V/Time	5min	10min	15min	20min	30min	45min	1h	1.5h	2h	3h	4h	5h	8h	10h
1.85V/cell	4359.8	2680.0	2251.8	1967.6	1614.2	1280.4	1008.2	777.6	631.4	481.8	370.0	312.8	221.4	185.4
1.80V/cell	5005.6	3122.2	2591.4	2245.4	1809.8	1421.2	1108.2	845.8	683.4	519.2	397.4	335.8	236.6	197.6
1.75V/cell	5378.8	3307.2	2712.8	2333.4	1875.4	1467.6	1141.0	869.0	700.6	530.8	405.8	342.4	240.4	200.4
1.70V/cell	5730.4	3481.0	2834.8	2431.0	1940.4	1511.4	1174.8	893.0	719.2	543.8	414.6	349.2	244.2	203.2
1.67V/cell	5926.0	3580.4	2900.0	2484.0	1978.8	1537.6	1193.6	905.6	728.6	550.4	419.2	352.8	246.4	204.8
1.60V/cell	6367.0	3795.4	3058.6	2603.6	2063.8	1600.0	1240.0	938.2	753.4	567.4	431.0	362.0	251.4	208.6

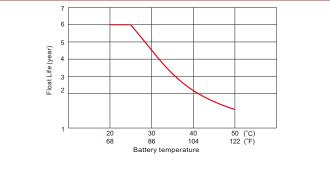




Float Charging Characteristics







High Rate Batteries

The most important asset for many businesses is data. Whether it's customer data, employee data or financial data, no business can afford to lose it. Unfortunately, unexpected power interruptions may lead to a loss of data, which could potentially cost thousands of dollars. To solve this issue, Canbat has developed the highest performing high rate batteries, which are specially designed for back-up power systems. Our batteries have a proven track record to be the most reliable in the industry, backed up with the best warranty in Canada. In the event of a power outage, UPS systems provide back-up power to your equipment. The most important component in any UPS is the battery. Whether the UPS is hooked up to your personal computer at home, or to your equipment at work, Canbat offers top-performing batteries you can count on. If you don't have high performing batteries in your UPS during a power outage, you are putting yourself at risk of losing data. A power surge or blackout could erase hours of hard work and damage your equipment.

To ensure safe and efficient operation always refer to the latest edition of our datasheets, as published on our website www.canbat.com. Canbat Technologies Inc. All rights reserved. All trademarks are the property of their respective owners. All data subject to change without notice. E&O.E

